Southeastern Colorado Water Activity Enterprise Board of Directors Meeting

James W. Broderick Hydropower Plant Update Information Report

Date: June 16, 2022

Agenda Item: VI. B

STAFF RECOMMENDATIONS:

None

BUDGET IMPLICATIONS:

None

PREVIOUS BOARD ACTION AND/OR ACTIVITY:

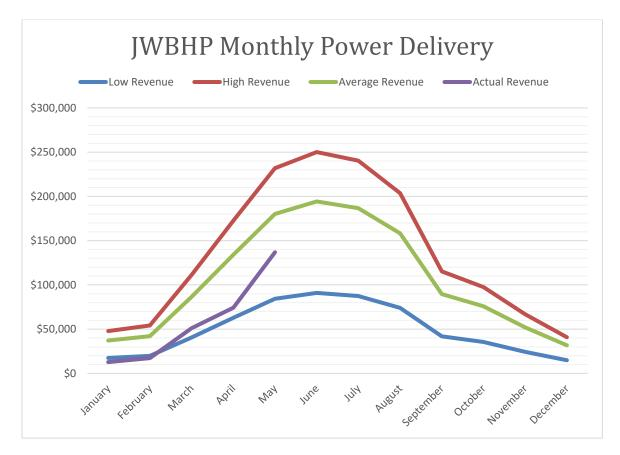
None

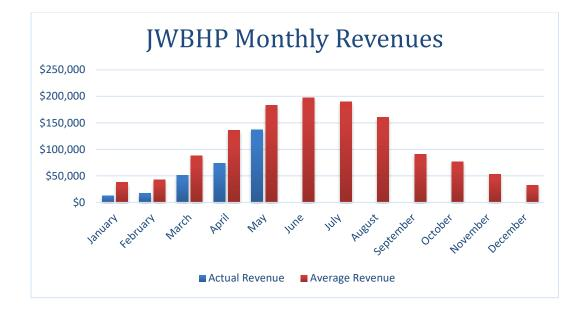
ISSUE SUMMARY DESCRIPTION: A. Current Operations – May 2022

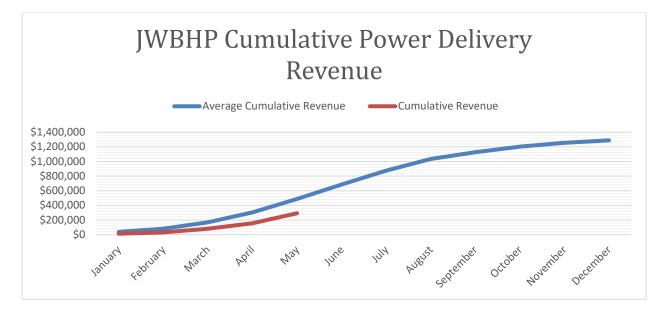
Table 1 summarizes the operations information for the James W. Broderick Hydropower Plant (JWBHP) for the month of May 2022.

Table 1 - JWBHP Operations Dashboard			
	THIS	LAST	YEAR TO
	MONTH	MONTH	DATE
Power Generation (MWhrs)	3,514	1,194	6,221
Scheduled Power (MWhrs)	2,656	1,440	5,670
Revenue	\$136,864	\$74 <i>,</i> 203	\$292,175
% Of Average Generation	75%	55%	60%

The following graphs show the power delivery revenue compared to the high, average, and low 30-year averages, the monthly revenue compared to average budgeted revenue, and cumulative revenue for the year compared to average budgeted revenue.







SUGGESTED MOTION:

None

ATTACHMENTS:

None